

MASTER PL-L 4 Pin

MASTER PL-L 18W/830/4P 1CT

MASTER PL-L is a medium to high-wattage linear compact fluorescent lamp, typically used for general-illumination ceiling luminaires in retail, hospitality and office applications demanding higher lighting levels. The original Philips-invented bridge technology guarantees optimum performance in the application, enabling more light and higher efficacy than the bended technology. It is designed for operation on electromagnetic as well as electronic HF control gear and is provided with a plug-in/pull-out lamp base.

Product data

• General Characteristics

System Description	-
Cap-Base	2G11
Cap-Base Information	4P
Life to 10% failures	10000 hr
EM	
Life to 10% fail	14000 hr
Preheat EL,3h	
Life to 10% fail	7500 hr
Nonpreh EL,3h	
Life to 50% failures	15000 hr
EM	
Life to 50% fail	20000 hi
Preheat EL,3h	
Life to 50% fail	10000 hr
Nonpreh EL,3h	
LSF HF Preheat	99 %
2000h Rated,3h	
LSF HF Preheat	99 %
4000h Rated,3h	
LSF HF Preheat	98 %
6000h Rated,3h	
LSF HF Preheat	97 %
8000h Rated,3h	
LSF HF Preheat	94 %
12000h Rated,3h	
LSF HF Preheat	82 %
16000h Rated,3h	
LSF HF Preheat	50 %
20000h Rated,3h	
LSF EM 2000h Rated,	99 %
3h cycle	
LSF EM 4000h Rated,	98 %
3h cycle	
LSF EM 6000h Rated,	96 %
3h cycle	

LSF EM 8000h Rated, 94 % 3h cycle LSF EM 12000h 80 % Rated,3h cycle

• Light Technical Characteristics

=	
Color Code Color Rendering	830 [CCT of 3000K] 82 Ra8
Index	02 Nd0
Color Designation	Warm White
(text)	vvaiiii vviiice
Color Temperature	3000 K
Lum Flux Rated EM	1200 Lm
25°C,horiz	1200 LIII
Lum Flux Nominal	1200 Lm
EM 25°C,horiz	
Luminous Flux EL	1200 Lm
25°C, Rated	
Lum Flux Rated HF	1200 Lm
25°C,horiz	
Lum Flux Nominal	1200 Lm
HF 25°C,horiz	
Lum Efficacy Rated	67 Lm/W
EM 25°C,hor	
Lum Efficacy Rated	67 Lm/W
HF 25°C,hor	
LLMF HF 2000h	95 %
Rated	
LLMF HF 4000h	94 %
Rated	
LLMF HF 6000h	93 %
Rated	
LLMF HF 8000h	92 %
Rated	04.07
LLMF HF 12000h	91 %
Rated	





LLMF HF 16000h Rated	90 %
LLMF HF 20000h	90 %
Rated LLMF EM 2000h	94 %
Rated LLMF EM 4000h	93 %
Rated LLMF EM 6000h	92 %
Rated	/0
LLMF EM 8000h Rated	91 %
LLMF EM 12000h Rated	90 %
Design Temperature	30 C
Chromaticity Coordinate X	440 -
Chromaticity Coordinate Y	405 -
ulliate i	

• Electrical Characteristics

Lamp Wattage	18 W		
Lamp Wattage EM	18 W		
25°C, Nominal			
Lamp Wattage EM	18.0 W		
25°C, Rated			
Lamp Wattage EL	18.0 W		
25°C, Rated			
Lamp Wattage EL	18 W		
25°C, Nominal			
Lamp Voltage EM	58 V		
25°C			
Lamp Voltage EL	50 V		
25°C			
Lamp Current EM	0.375 A		
25°C			
Lamp Current EL	0.320 A		
25°C			
Dimmable	Yes		

Warnings and Safety

 Lamp light technical and electrical characteristics are influenced by operating conditions, i.e. lamp ambient temperature and operating position as well as applied control gear

• Environmental Characteristics

Energy Efficiency	Α
Label (EEL)	
Mercury (Hg)	2.0 mg
Content	
Energy consumption	20 kWh
kWh/1000h	

• Measuring Conditions

• Product Dimensions

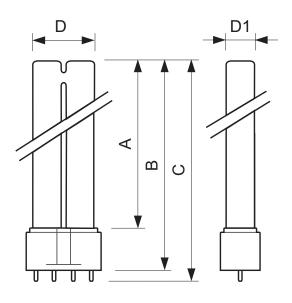
Base Face to Base	194.2 (max) mm
Face A	
Insertion Length B	220 (max) mm
Overall Length C	226.6 (max) mm
Diameter D	39.0 (max) mm
Diameter D1	18.0 (max) mm

• Product Data

927903008370 927903008370 MASTER PL-L 18W/830/4P 1CT MASTER PL-L 18W/830/4P 1CT/25 1 25 25 8711500706683 8711500710734 927903008370 FSD-18/30/18_E-2G11
FSD-18/30/1B-E-2G11 60.900 gr

• Shorter lamp life when often switching and not well pre-heated electrodes

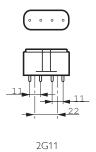
Dimensional drawing



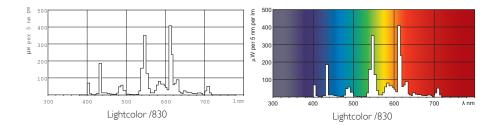
MASTER PL-L 18W/830/4P 1CT

Product	A (Max)	B (Max)	C (Max)	D (Max)	D1 (Max)
PL-L 18W/830/4P	194.2	220	226.6	39.0	18.0

Dimensional drawing



Photometric data





Specifications are subject to change without notice. Trademarks are the property of Koninklijke Philips N.V. (Royal Philips) or their respective owners.